

3M™ Glass Finishes

3M[™] FASARA[™] Glass Finishes

3M™ DI-NOC™ Glass Finishes

3M™ CRYSTAL Dusted and Frosted Glass Finishes

3M™ DICHROIC Glass Finishes

2020-2021

3M™ Glass Finishes

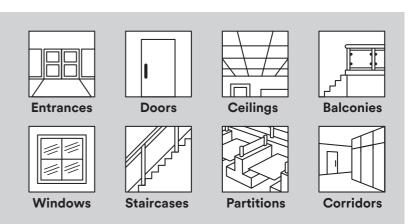
With over 100+ unique designs, patterns and textures, 3M[™] Glass Finishes give you an easy way to add that extra element of design to your space.

At 3M we offer a variety of portfolios to choose from — each developed with a specific design need in mind, including: 3M™ FASARA™ Glass Finishes, 3M™ DI-NOC™ Glass Finishes, 3M™ CRYSTAL Dusted and Frosted Glass Finishes, and 3M™ DICHROIC Glass Finishes.

All glass finish films are ideal for privacy and decorative applications in offices, hotels, retail stores, restaurants, healthcare environments, and designed for ease of application and cleaning.

Apply to nearly any glass surface

3M™ Glass Finishes can be easily applied to most new or existing glass surfaces. They require no extra hardware or setup — and no added maintenance or special cleaning. Also, as needs change, these decorative films can be quickly applied and removed.





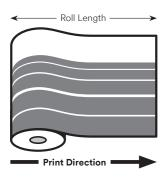
3M™ FASARA™ Glass Finishes

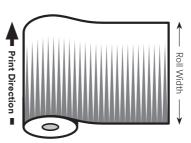
- Made from a durable polyester film with a pressuresensitive adhesive backing
- ► Capture the look of custom etched, cut or sandblasted glass
- ► Choose from a variety of patterns created in collaboration with leading designers from across the globe
- ► Tailor the light, privacy and style of your space
- ► Whiteboard WH-111G can turn any glass surface into a writable, erasable canvas



3M™ FASARA™ Print Direction

Print direction runs down the roll length of the film for most designs that are not Gradation, for Venetian Gradation, and for Illumina Silky-W and -S single panel sheets. Print direction runs across the roll width of the film for most Gradations and Stripe/Border designs.





3M™ FASARA™ Gradation Transmission

100% Transmission Clear Film (Most Transparent) Lower % Transmission Pattern Area (Least Transparent) For Gradations, percent Transmission is an estimate of Visible Light Transmission for the most transparent and least transparent sections of the pattern. These values are typical but not warranted.

3M™ DI-NOC™ Glass Finishes

- ► NEW portfolio added to our glass finishes collection
- ► Provides durable glass surfaces with a dimensional appearance
- ► Apply under glass surfaces including walls, panels, table tops, shelves, fixtures and more
- ► Available in opaque designs such as abstract, stone, fabric, woodgrain and metallic



3M™ CRYSTAL Dusted and Frosted Glass Finishes

- ► Achieve the look of sandblasted or etched glass
- ► Create custom cut shapes to promote your brand and design
- ► Provide privacy in interior or exterior spaces while keeping an open feel



3M™ DICHROIC Glass Finishes

- ► Create dynamic, color-shifting appearance in cool or warm tones influenced by the environment
- ► Apply film on exterior or interior glass surfaces
- ► Transparent dichroic color effect changes color when viewed from different angles



Contents

3M™ Glass Finishes

Pg.	Pattern Name	Product Code	width	length	same color			
New	Designs 3M™ FASARA™ Glass Finishes Gradation							
7	Cloud Narrow Light Gray	SH2GFCNL	50 in. (1270mm)	98.4 ft. (30m)				
7	Cloud Narrow Blue Gray	SH2FGCNB	50 in. (1270mm)	98.4 ft. (30m)				
7	Cloud Narrow Dark Gray	SH2FGCND	50 in. (1270mm)	98.4 ft. (30m)				
New	New Designs 3M™ FASARA™ Glass Finishes Frost/Matte							
7	Milky Milky Light Gray	SH2MAMML	50 in. (1270mm)	98.4 ft. (30m)				
7	Milky Milky Dark Gray	SH2MAMMD	50 in. (1270mm)	98.4 ft. (30m)				
7	Milky Milky Blue Gray	SH2MAMMB	50 in. (1270mm)	98.4 ft. (30m)				
New	Designs 3M™ F	ASARA™ Glass Fir	nishes Embo	ss				
9	Cross Hairline Matte	SH2CHMA	48 in. (1220mm)	98.4 ft. (30m)	_			
9	Cross Hairline Sucre	SH2CHSC	48 in. (1220mm)	98.4 ft. (30m)	_			
9	Cross Hairline Milky	SH2CHML	48 in. (1220mm)	98.4 ft. (30m)				
9	Cross Hairline Matte Light Gray	SH2CHMAL	48 in. (1220mm)	98.4 ft. (30m)	_			
9	Cross Hairline Matte Blue Gray	SH2CHMAB	48 in. (1220mm)	98.4 ft. (30m)				
9	Wave Matte	SH2LWMA	48 in. (1220mm)	98.4 ft. (30m)				
9	Mosaic Matte	SH2MMA	48 in. (1220mm)	98.4 ft. (30m)				
9	Hairline Matte	SH2HLMA	48 in. (1220mm)	98.4 ft. (30m)				
New	Designs 3M™ D I	-NOC™ Glass Fir		(8811)				
11	DG-1716 Metallic Hairline	_	48 in. (1220mm)	82.0 ft. (25m)	_			
11	DG-379 Metallic Hairline	_	48 in. (1220mm)	82.0 ft. (25m)				
11	DG-432 Metallic	_	48 in. (1220mm)	82.0 ft. (25m)				
11	DG-1786 Textile	_	48 in. (1220mm)	82.0 ft. (25m)				
11	DG-1689 Textile Silk	_	48 in. (1220mm)	82.0 ft. (25m)				
11	DG-1156 Textile Silk	_	48 in. (1220mm)	82.0 ft. (25m)				
11	DG-1613 Textile Silk	_	48 in. (1220mm)	82.0 ft. (25m)				
11	DG-1129 Fine Wood	_	48 in. (1220mm)	82.0 ft. (25m)				
11	DG-1022 Fine Wood	_	48 in. (1220mm)	82.0 ft. (25m)				
11	DG-1751 Fine Wood	_	48 in. (1220mm)	82.0 ft. (25m)				
13	DG-1678 Abstract	_	48 in. (1220mm)	82.0 ft. (25m)				
13	DG-1528 Abstract	_	48 in.	82.0 ft.				
13	DG-1161 Abstract	_	(1220mm) 48 in.	(25m) 82.0 ft.				
13	DG-1831		(1220mm) 48 in.	(25m) 82.0 ft.				
13	Stone DG-1587	_	(1220mm) 48 in.	(25m) 82.0 ft.				
13	Stone DG-1719	_	(1220mm) 48 in.	(25m) 82.0 ft.				
13	Motar/Stucco DG-503		(1220mm) 48 in.	(25m) 82.0 ft.				
	Solid Color DG-504		(1220mm) 48 in.	(25m) 82.0 ft.				
13	Solid Color		(1220mm)	(25m)				

3M™ FASARA™ Glass Finishes

Pg.	Pattern Name	Product Code	width	length	same color
	t/Matte				
15	Matte	SH2MACRX2	50 in.	98.4 ft.	_
	Crystal 2 Matte	<u> </u>	(1270mm) 50/60 in.	(30m) 98.4 ft.	
15	Crystal-i	SH2MACR-I	(1270/1524mm)	98.4 ft. (30m)	
15	Fine Crystal	SH2FNCR	50/60 in. (1270/1524mm)	98.4 ft. (30m)	_
15	Mare	SH2FGMR	50 in. (1270mm)	98.4 ft. (30m)	Sabrina
15	Milky White	SH2MAML	40/50/60 in. (1016/1270/1524mm)	196.8 ft. (60m)	_
15	Glace	SH2MAGL	50 in. (1270mm)	98.4 ft. (30m)	Several Patterns
15	Luce	SH2FGLU	50 in. (1270mm)	98.4 ft. (30m)	Several Patterns
15	Milky Crystal	SH2MLCRX	50 in. (1270mm)	98.4 ft. (30m)	_
15	Milky Milky	SH2MAMM	50/60 in. (1270/1524mm)	98.4 ft. (30m)	_
15	Lausanne	SH2EMLA	40/50 in. (1016/1270mm)	98.4 ft. (30m)	_
15	Oslo	SH2EMOS	40/50/60 in. (1016/1270/1524mm)	98.4 ft. (30m)	_
15	Essen	SH2EMES	50 in. (1270mm)	98.4 ft. (30m)	_
15	Chamonix	SH2EMCH	50 in. (1270mm)	98.4 ft. (30m)	_
15	Cielo	SH2FGCE	50 in. (1270mm)	98.4 ft. (30m)	Aerina
15	Opaque White	SH2MAOW	49.2 in. (1250mm)	98.4 ft. (30m)	_
15	Opaque Black	SH2BKOP	50 in. (1270mm)	98.4 ft. (30m)	Illumina Black
15	Reflect	RE1SIAR	50 in. (1270mm)	98.4 ft. (30m)	Several Patterns
15	Whiteboard	WH-111-G	49.2 in. (1250mm)	98.4 ft. (30m)	_
Grad	dation				
	Cloud White	SH2FGCL	60 in. (1524mm)	98.4 ft.	_
17	Cloud Narrow White	SH2FGCN	50 in. (1270mm)	(30m) 98.4 ft. (30m)	
	Illumina Silky-S	SH2SSIM-S	50 in. (1270mm)	98.4 ft. (30m)	
17	Illumina Silky-W	SH2SSIM-W	50 in. (1270mm)	98.4 ft. (30m)	
19	Diamond Ghost Reflect	SH2SIDGR	50 in. (1270mm)	98.4 ft. (30m)	Reflect
19	Diamond Reflect	SH2SIDR	50 in. (1270mm)	98.4 ft. (30m)	Reflect
19	Illumina Reflect	SH2SIIM	50 in. (1270mm)	98.4 ft. (30m)	_
19	Illumina	SH2FGIM	50 in. (1270mm)	98.4 ft. (30m)	Luce
19	Illumina-g	SH2FGIM-G	50 in. (1270mm)	98.4 ft. (30m)	Glace
19	Illumina Black	SH2BKIM	50 in. (1270mm)	98.4 ft. (30m)	Opague Black
21	Diamond	SH2FGDM	50 in. (1270mm)	98.4 ft. (30m)	Luce
21	Tsurugi	SH2FGTG	50 in. (1270mm)	98.4 ft. (30m)	
21	Venetian	SH2FGVN	50 in. (1270mm)	98.4 ft. (30m)	Luce
21	Aerina	SH2FGAR	50 in. (1270mm)	98.4 ft. (30m)	Cielo
21	Sabrina	SH2FGSB	50 in. (1270mm)	98.4 ft. (30m)	Mare
21	Lontano	SH2FGLO	50 in. (1270mm)	98.4 ft. (30m)	
			(IET OHIIII)	(0011)	

Contents

3M™ FASARA™ Glass Finishes

Pg.	Pattern Name	Product Code	width	length	same color
_	ural/Washi				
23	Pyrgos	SH2TPG	60 in. (1524mm)	98.4 ft. (30m)	_
23	Frost Walnut	SH2PTFW	60 in. (1524mm)	98.4 ft. (30m)	
23	Frost Walnut Smoke	SH2PTFWS	60 in. (1524mm)	98.4 ft. (30m)	
23	Rikyu	SH2PTRK	50 in. (1270mm)	98.4 ft. (30m)	_
23	Straight Washi	SH2FGSW	50 in. (1270mm)	98.4 ft. (30m)	
23	Sagano	SH2PTSA2	50 in. (1270mm)	98.4 ft. (30m)	
23	Yamato	SH2PTYA	50 in. (1270mm)	98.4 ft. (30m)	
23	Altair	SH2FGAT	50 in. (1270mm)	98.4 ft. (30m)	
23	Grain Silver	SH2CSGS	50 in. (1270mm)	98.4 ft. (30m)	
23	Grain Champagne Gold	SH2CSGC	50 in. (1270mm)	98.4 ft. (30m)	
23	Vega	SH2GFVG	50 in. (1270mm)	98.4 ft. (30m)	
Fabi	ric				
25	Linen Crystal	SH2LNCR	50 in. (1270mm)	98.4 ft. (30m)	
25	Burlap	SH2FGBL	50 in. (1270mm)	98.4 ft. (30m)	
25	Burlap Champagne Gold	SH2CSBLC	50 in. (1270mm)	98.4 ft. (30m)	
25	Canvas	SH2FGCV	50 in. (1270mm)	98.4 ft. (30m)	
25	Canvas Champagne Gold	SH2CSCVC	50 in. (1270mm)	98.4 ft. (30m)	_
25	Linen	SH2FGLN	50 in. (1270mm)	98.4 ft. (30m)	
25	Sensai Linen	SH2FGSE	50 in. (1270mm)	98.4 ft. (30m)	
25	Sensai Linen Champagne Gold	SH2CSSEC	50 in. (1270mm)	98.4 ft. (30m)	
25	Buckram	SH2FGBU	50 in. (1270mm)	98.4 ft. (30m)	
25	Buckram Pearl + Gray	SH2FGBUG	50 in. (1270mm)	98.4 ft. (30m)	
25	Weave Pearl + Dark Gray	SH2MWG	50 in. (1270mm)	98.4 ft. (30m)	
25	Weave Pearl	SH2EMWP	50 in. (1270mm)	98.4 ft. (30m)	
Geo	metric				
27	Grid	SH2FGGD	50 in. (1270mm)	98.4 ft. (30m)	Luce
27	Grid Reflect	SH2SIGDR	50 in. (1270mm)	98.4 ft. (30m)	Reflect
27	Chain Mesh Reflect	SH2SICMR	50 in. (1270mm)	98.4 ft. (30m)	Reflect
27	Cut Glass	SH2CSC	50 in. (1270mm)	98.4 ft. (30m)	
27	Cut Glass Pearl	SH2CSCP	50 in. (1270mm)	98.4 ft. (30m)	_
27	Cut Glass Silver	SH2CSCS	50 in. (1270mm)	98.4 ft. (30m)	

3M™ FASARA™ Glass Finishes

Pg.	Pattern Name	Product Code	width	length	same color		
		Froduct Code	width	leligth	same color		
Strip	Stripe						
29	Fusion Pearl	SH2CSFP	50 in. (1270mm)	98.4 ft. (30m)	_		
29	String	SH2PTST	50 in. (1270mm)	98.4 ft. (30m)	_		
29	Wind	SH2PTWD	50 in. (1270mm)	98.4 ft. (30m)	_		
29	String Reverse	SH2PTSTR	50 in. (1270mm)	98.4 ft. (30m)	_		
29	Safari	SH2PTSR	50 in. (1270mm)	98.4 ft. (30m)	_		
29	Fine String	SH2PTFS	50 in. (1270mm)	98.4 ft. (30m)	_		
31	Arpa	SH2FGAP	50 in. (1270mm)	98.4 ft. (30m)	Luce		
31	Arpa Crystal	SH2APCR	50 in. (1270mm)	98.4 ft. (30m)	_		
31	Arpa Black	SH2BKAP	50 in. (1270mm)	98.4 ft. (30m)	_		
31	Fine	SH2FGFN	50 in. (1270mm)	98.4 ft. (30m)	Luce		
31	Seattle	SH2DGST	50 in. (1270mm)	98.4 ft. (30m)	_		
31	Seattle Fine	SH2DGST-f	50 in. (1270mm)	98.4 ft. (30m)	_		
31	Shutie	SH2FGST	50 in. (1270mm)	98.4 ft. (30m)	Luce		
31	Shutie Black	SH2BKST	50 in. (1270mm)	98.4 ft. (30m)	_		
Strip	oe/Border						
33	Leise	SH2FGLS	50 in. (1270mm)	98.4 ft. (30m)	Luce		
33	Paracell	SH2FGPR	50 in. (1270mm)	98.4 ft. (30m)	Luce		
33	Slat	SH2FGSL	50 in. (1270mm)	98.4 ft. (30m)	Luce		
33	Slat-g	SH2FGSL-G	50 in. (1270mm)	98.4 ft. (30m)	Glace		
Dot							
35	Aura 9	SH2PCA9	50 in. (1270mm)	98.4 ft. (30m)	_		
35	Luna 9	SH2PCL9	50 in. (1270mm)	98.4 ft. (30m)	Luce		
35	Luna 6	SH2PCL6	50 in. (1270mm)	98.4 ft. (30m)	Luce		
35	Vista	SH2FGVI	50 in. (1270mm)	98.4 ft. (30m)	Luce		
35	Shizuku	SH2FGSK	50 in. (1270mm)	98.4 ft. (30m)	_		
35	Kanon	SH2FGKN	50 in. (1270mm)	98.4 ft. (30m)	_		

3M™ CRYSTAL Dusted and Frosted Glass Finishes

Pg.	Pattern Name	Product Code	width	length		
CRYSTAL Dusted and Frosted						
37	Dusted White	7725SE-314	48/60 in. (1220/1524mm)	150 ft. (46m)		
37	Frosted White	7725SE-324	48/60 in. (1220/1524mm)	150 ft. (46m)		
37	Frosted Gold	7725SE-331	48 in. (1220mm)	150 ft. (46m)		

3M™ DICHROIC Glass Finishes


Pg.	Pattern Name	Product Code	width	length	
DICHROIC					
37	Blaze	DF-PA Blaze	48 in. (1220mm)	98.4 ft. (30m)	
37	Chill	DF-PA Chill	48 in. (1220mm)	98.4 ft. (30m)	



Cloud Narrow Light Gray SH2FGCNL

NEW DESIGNS


Our global design team has leveraged the latest trends from regions and markets around the world to deliver the best results for your projects.




Frost/Matte




Emboss




Emboss




Cross Hairline Matte SH2CHMA




Cross Hairline Milky



Cross Hairline Matte Light Gray SH2CHMAL



Wave Matte SH2LWMA



Hairline Matte SH2HLMA



Cross Hairline Sucre shachsc



Cross Hairline Matte Blue Gray SH2CHMAB




Mosaic Matte SH2SMMA

3M[™] DI-NOC[™] Glass Finishes



3M™ DI-NOC™ Glass Finishes




DG-1716 Metallic Hairline




DG-379 Metallic Hairline



DG-432 Metallic




DG-1786 Textile



DG-1689 Textile Silk



DG-1156 Textile Silk



DG-1613 Textile Silk



DG-1129 Fine Wood




DG-1022 Fine Wood



DG-1751 Fine Wood

New Designs

3M[™] DI-NOC[™] Glass Finishes



3M™ DI-NOC™ Glass Finishes



DG-1678 Abstract




DG-1528 Abstract



DG-1161 Abstract




DG-1831 Stone



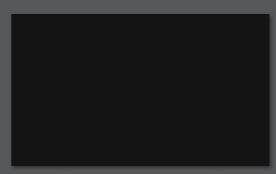
DG-1587 Stone



DG-1719 Mortar/Stucco



DG-503 Solid Color



DG-504 Solid Color

Frost/Matte



Matte Crystal 2
SH2MACRX2 Exterior



Matte Crystal-i SH2MACR-I



Fine Crystal SH2FNCR




Mare SH2FGMR



Milky White SH2MAML



Glace SH2MAGL



Luce SH2FGLU



Milky Crystal
SH2MLCRX Exterior



Milky Milky sh2mamm



Lausanne SH2EMLA



Oslo SH2EMOS




Essen SH2EMES



Chamonix SH2EMCH



Cielo SH2FGCE




Opaque White SH2MAOW



Opaque Black SH2BKOP



Reflect RE1SIAR




Whiteboard (dry erase) WH-111-G

Frost/Matte

Whiteboard (dry erase)

WH-111-G




Reflect

RE1SIAR

Opaque Black


SH2BKOP



Cloud White SH2FGCL



Illumina Silky-W SH2SSIM-W



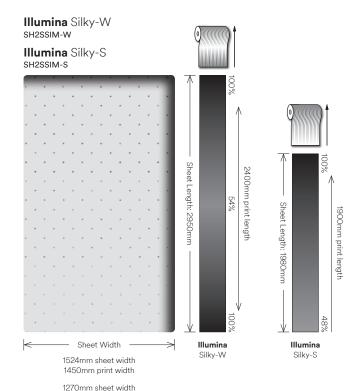
Cloud is a center gradation available in full rolls with the print direction across the roll. The gradation becomes transparent at both edges across the roll.

Cloud

Roll width: 1524mm with 240mm print width in center.

Cloud Narrow

Roll width: 1270mm with 100mm print width in center.



1210mm print width

Illumina Silky-W and Illumina Silky-S are provided in single panel sheets with the print direction down the sheet length, wound on a small roll.

The printed area for Illumina Silky does not continue all the way to the width of the sheets.

Illumina Silky-W

A center gradation which becomes transparent at both ends of the sheet.

Sheet size: 2950mm x 1524mm Printed area: 2400mm x 1450mm Sheet size: 2950mm x 1270mm Printed area: 2400mm x 1210mm

Illumina Silky-S


A single gradation that becomes transparent on one end of the sheet.


Sheet size: 1980mm x 1524mm Printed area: 1900mm x 1450mm Sheet size: 1980mm x 1270mm Printed area: 1900mm x 1210mm





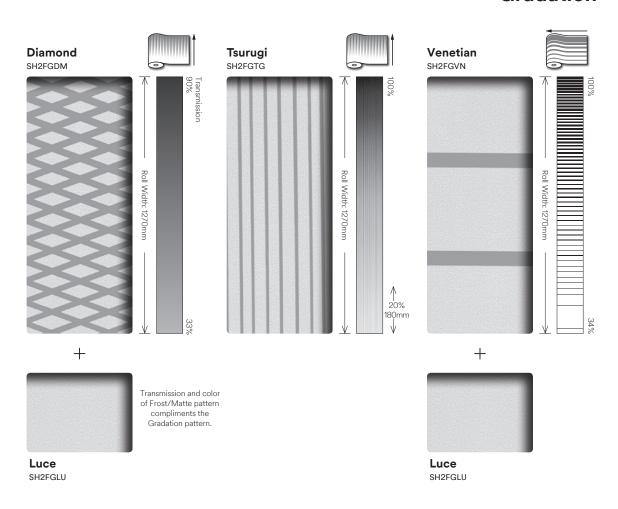









Illumina Black Illumina Reflect Illumina Illumina-g Aerina Sabrina Lontano Tsurugi Venetian





Natural/Washi



Vega SH2FGVG

--- Roll Length

Natural/Washi

– Roll Width –



Pyrgos SH2PTPG



Frost Walnut SH2PTFW





Frost Walnut Smoke

Rikyu SH2PTRK

Yamato SH2PTYA

SH2PTFWS



Straight Washi SH2FGSW



Sagano SH2PTSA2



Altair



SH2FGAT



Grain Silver SH2CSGS




Grain Champagne Gold SH2CSGC




Vega SH2FGVG


Fabric



Fabric




Linen Crystal



Linen SH2FGLN




Buckram SH2FGBU




Burlap SH2FGBL




Canvas SH2FGCV



Sensai Linen SH2FGSE



Buckram Pearl + Gray SH2FGBUG




Weave Pearl + Dark Gray SH2EMWG



Burlap Champagne Gold SH2CSBLC



Canvas Champagne Gold sh2cscvc




Sensai Linen Champagne Gold SH2CSSEC




Weave Pearl

Geometric




Cut Glass Pearl SH2CSCP


Geometric




Grid SH2FGGD



Grid Reflect SH2SIGDR




Chain Mesh Reflect SH2SICMR




Cut Glass SH2CSC




Cut Glass Pearl SH2CSCP



Cut Glass Silver





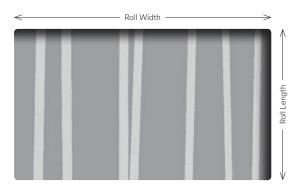
Fusion Pearl SH2CSFP



Wind SH2PTWD



Safari SH2PTSR



String SH2PTST




String Reverse SH2PTSTR




Fine String SH2PTFS



Shutie Black SH2BKST




Arpa SH2FGAP



Arpa Black SH2BKAP




Seattle SH2DGST



Shutie SH2FGST




Arpa Crystal SH2APCR



Fine SH2FGFN



Seattle Fine SH2DGST-F




Shutie Black SH2BKST

Stripe/Border




Leise SH2FGLS


Stripe/Border




Leise SH2FGLS



Paracell SH2FGPR




Slat SH2FGSL



Slat-g SH2FGSL-G

Dot



Vista SH2FGVI


Dot



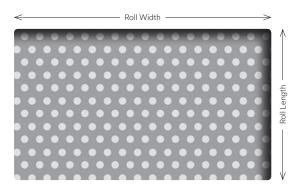
Aura 9 SH2PCA9




Luna 9 SH2PCL9




Luna 6 SH2PCL6



Vista SH2FGVI



Shizuku SH2FGSK



Kanon SH2FGKN

CRYSTAL Dusted and Frosted



This custom-cut design was created using 3M™ CRYSTAL Dusted White pattern.



DICHROIC DF-PA Chill

CRYSTAL Dusted and Frosted








DICHROIC





Chill
DF-PA Chill Exterior

Explore the possibilities with 3M[™] Glass Finishes.



Illumina Black SH2BKIM



3M Commercial Solutions 3M Center, Building 220-12E-04 St. Paul, MN 55144-1000

Phone Web 888-650-3497 3M.com/AMD

Ver. 1

3M, DI-NOC and FASARA are trademarks of 3M. All other trademarks are property of their respective owners. Please recycle.
© 3M 2019. All rights reserved.

DIGITAL 98-0406-0167-0 JR-9710-5877-1 FAS-201-A